# Architectural Design Document

## 

W.F. Schellekens
O.M. Schinagl
T.A. van Roermund

Version 1.0

25th October 2005

The TOTAL	COVER	Case	Stud <b>y</b> AI	RCHIT	ECTUI	RAL	DESIGN	DOCU	MENT

# Contents

Al	ostra	et	vii
Do	ocum	ent Status Sheet	ix
Do	ocum	ent Change Record	xi
1	Intr	oduction	1
	1.1	Purpose	1
	1.2	Scope	1
	1.3	List of definitions	1
	1.4	References	1
	1.5	Overview	1
2	Ove	rall design	3
	2.1	System overview	3
	2.2	Stakeholders	3
	2.3	View template	4
		2.3.1 Primary presentation	4
		2.3.2 Element catalog	4
		2.3.3 Context diagram	4
		2.3.4 Variability guide	4
		2.3.5 Architectural background	4
	2.4	Chosen views	4
	2.5	Mapping between views	5

CONTENTS

3	$\operatorname{Log}$	ical view	7
	3.1	Primary presentation	7
	3.2	Element catalog	7
	3.3	Context diagram	18
	3.4	Variability guide	18
	3.5	Architectural background	19
		3.5.1 Rationale	19
		3.5.2 Assumptions	19
	3.6	Other information	20
4	Pro	ocess view	21
	4.1	Primary presentation	21
	4.2	Element catalog	21
	4.3	Context diagram	21
	4.4	Variability guide	21
	4.5	Architectural background	21
		4.5.1 Rationale	21
		4.5.2 Assumptions	21
	4.6	Other information	21
5	Dev	velopment view	23
	5.1	Primary presentation	23
	5.2	Element catalog	23
	5.3	Context diagram	23
	5.4	Variability guide	23
	5.5	Architectural background	23
		5.5.1 Rationale	23
		5.5.2 Assumptions	23
	5.6	Other information	23
6	Dep	ployment view	25

iv

## ${\bf ARCHITECTURAL\ DESIGN\ DOCUMEN \red{The}\ TOTAL\ COVER\ Case\ Study}$

	6.1	Primary presentation	25
	6.2	Element catalog	25
	6.3	Context diagram	25
	6.4	Variability guide	25
	6.5	Architectural background	25
		6.5.1 Rationale	25
		6.5.2 Assumptions	25
	6.6	Other information	25
7	Inte	erfaces	27
	7.1	bla, bla bla	27
8	Use	r Scenarios	29
9	Tra	ceability matrix	31

CONTENTS

vi

## Abstract

This document contains the Architectural Design for the TOTAL COVER Customer Relationship Management System (TCCRMS).

The TCCMR System will ....

The architectural design of TCCMRS was constructed from the Software Requirements as stated in the [SRD].

The document structure is based on the IEEE 1471 standard and the Kruchten 4+1 standard.




# **Document Status Sheet**

Document Status Sheet				
Document Title	Architectura	Architectural Design Document		
Document Identification	ADD/1.0/			
Authors	W.F. Schellekens / O.M. Schinagl / T.A. van Roermund			
Document Status	draft / internally accepted / conditionally approved / approved			
Document History	Document History			
Version	Date Reason for change			
1.0	27-01-2003	Document creation		



# Document Change Record

Document Change Record		
DCR Number		
Date		
Originator		
Approved by		
Document Title Architectura		Design Document
Document Identification	ADD/1.0/	
Page	Paragraph	Reason for change
-	-	-



## Introduction

### 1.1 Purpose

The purpose of the Architectural Design Document (ADD) is to describe the basic system design for the software to be made in this project. Furthermore the ADD defines a decomposition of the software system into components and the distribution of these components over the hardware. It also defines the external interfaces of the system.

## 1.2 Scope

The system being developed will be called TCCRMS. TCCRMS enables organizations to beter serve their customers through the introduction of reliable process and procedures of interacting with those customers. This CRMS in specific will improve the company's strategic position.

#### 1.3 List of definitions

ADD	Architectural Design Document	
CRMS	Customer Relationship Management System	
UR	User Requirements	
URD	User Requirements Document	
SR	Software Requirements	
TCCRMS	TOTAL COVER CRMS	

#### 1.4 References

#### 1.5 Overview

BIBLIOGRAPHY 1

2 BIBLIOGRAPHY

## Overall design

#### 2.1 System overview

TCCRMS enables the organization to better serve their customers through the introduction of reliable process and procedures of interacting with those customers.

The system will support or automate the tasks in the insurance proposal and/or an insurance policy making process. It provides detailed information about the client, claims and payments, to employees. Employees will also use this system to track and manage there own careers and those of other employees.

The system will be build from scratch, because this isn't an update of an earlier system.

#### 2.2 Stakeholders

The system has a couple of stakeholder groups.

The first group consists of the users of the system. This group contains the sales representatives, clients (via website), administrative personnel and the business department. The main purpose of this document for this group is to show that every requirement is adequately provided by the system. The sequence diagrams are the views for this particular group.

The second group are the people who will maintain the system. The main purpose of this document for this group is to show how the system is build and deployed, so it can be understood and maintained. The logical view shows how the system is divided into classes and describes the functionality of the the system. The deployment view shows where each component or layer will be installed.

The third group are the developers who will implement the system. The main purpose of this document for this group is to show what has to be implemented. The logical view shows the functionality that should be implemented.

The last group consist of the managers who will divide the work, assign development teams and must calculate project metrics. The main purpose of this document for this group is to show how the system can be divided into smaller subsystems. The development view shows how the system can be divided.

#### 2.3 View template

This is a description of the template of used to describe all of the views.

#### 2.3.1 Primary presentation

The primary view shows the elements and the relationships among them that populate the view. It contains information which we want to convey about the system, in the vocabulary of the view. It includes the primary elements and relations of the view.

#### 2.3.2 Element catalog

The element catalog details the elements and relations depicted in the primary presentation. Any elements or relations which where relevant to the view that were omitted from the primary presentation, are introduced and explained. The behavior and interfaces of an element are also described here.

#### 2.3.3 Context diagram

The context diagram shows how the system depicted in the view relates to its environment in the vocabulary of the view.

#### 2.3.4 Variability guide

The variability guide shows how to exercise any variation points that are a part of the architectural shown in this view.

#### 2.3.5 Architectural background

The architectural background explains why the design reflected in the view came to be.

#### Rationale

The rationale part will explain why the decisions reflected in the view were made and why alternatives were rejected.

#### Assumptions

The assumptions part will describe any assumptions reflected in the design.

#### 2.4 Chosen views

See stakeholders section for explanation of chosen views.

### ARCHITECTURAL DESIGN DOCUMENThe TOTAL COVER Case Study

## 2.5 Mapping between views

relationships among the views



# Logical view

## 3.1 Primary presentation

### 3.2 Element catalog

This section describes all of the classes in the class diagram as shown above. Each class description contains a general purpose of the class, the attributes of the class, the operations of the class and the relations with other classes.

#### Person

This class is a general class which specifies the common attributes for a person.

The class attributes are:

ID	Attribute name	Description
AT0101	name	Represents the name of the person
AT0102	address	Represents the address of the person
AT0103	telephone_nr	Represents the telephone number of the person
AT0104	e-mail	Represents the e-mail address of the person
AT0105	fax_nr	Represents the fax number of the person
AT0106	mobile_nr	Represents the mobile number of the person

Related with	Multiplicity	Description
Employee	-	Generalization
Client	-	Generalization
WebsiteUser	-	Generalization
Representative	-	Generalization
System	*	Known by system

### Employee

This class represents an employee of TOTAL COVER.

The class attributes are:

ID	Attribute name	Description
AT0201	employee_ID	Represents the unique ID number of the employee
AT0202	insurance_nr	Represents the insurance number of the employee
AT0203	benefit_structure	Represents the benefit structure the employee has
AT0204	leave_accrued	Represents the amount of leave the employee has ac-
		crued
AT0205	$contract\_staff$	Represents if the employee is a contract staff
AT0206	career_steps	Represents the list of career steps of the employee
AT0207	salaries	Represents the list of salary records of the employee
AT0208	timesheets	Represents the list of timesheets of the employee
AT0209	auth_level	Represents the authorization level of the employee

The class operations are:

ID	Operation name	Description
OP0201	Employee	Creates a new employee
OP0202	DeleteEmployee	Deletes the employee
OP0203	SearchTimesheet	Searches a specific timesheet of the employee
OP0204	SearchSalary	Searches a specific salary record of the employee
OP0205	SearchCareerStep	Searches a specific career step of the employee
OP0206	AddCareerStep	Adds a career step of the employee
OP0207	AddSalary	Adds a salary record of the employee
OP0208	AddTimesheet	Adds a timesheet of the employee;/p;
OP0209	RemoveCareerStep	Removes a career step of the employee
OP0210	RemoveSalary	Removes a salary record of the employee
OP0211	RemoveTimesheet	Removes a timesheet of the employee
OP0212	${\bf Check Authorization}$	Checks if employee has right authorization level

Related with	Multiplicity	Description
Employee	*	Is managed by
Employee	*	Manages
Timesheet	*	Has time sheets
Salary	*	Salaries recieved
CareerStep	*	Career steps taken
Client	*	Manages
ClientType	*	Manages
InsurancePackage	*	Manages
SingleInsurance	*	Manages
InsuranceProposal	*	Responsible for

#### ARCHITECTURAL DESIGN DOCUMENThe TOTAL COVER Case Study

Person	-	Inherits from
--------	---	---------------

#### Client

This class represents a client of TOTAL COVER.

The class attributes are:

ID	Attribute name	Description
AT0301	client_ID	Represents the unique client number
AT0302	representative_IDs	Represents the list of representatives of the client

The class operations are:

ID	Operation name	Description
OP0301	Client	Creates a new client
OP0302	DeleteClient	Deletes the client
OP0303	EditClient	Edits a client
OP0304	QueryClient	Queries a client
OP0305	AddRepresentative	Adds a representative to the representative list
OP0306	RemoveRepresenttive	Removes a representative from the list

This class has the following relations:

Related with	Multiplicity	Description
Representative	*	Is represented by
Employee	1	Managed by
ClientType	1	Is of type
InsurancePolicy	1*	Has
InsuranceProposal	1*	Has
Payment	*	Made
Person	-	Inherits from

#### Representative

This class represents a representative of a client.

The class attributes are:

ID	Attribute name	Description
AT0401	representative_ID	Represents the unique representative number

The class operations are:

ID	Operation name	Description
OP0401	Representative	Creates a new representative

OP0402 DeleteRepresentative	Deletes the representative
-----------------------------	----------------------------

This class has the following relations:

Related with	Multiplicity	Description
Person	-	Inherits from
Client	1	Represents

#### WebsiteUser

This class represent a registered user of the website.

The class attributes are:

ID	Attribute name	Description
AT0501	user_ID	Represents the unique website user number
AT0502	login_name	Represents the login name of the website user
AT0503	password	Represents the password of the website user

The class operations are:

ID	Operation name	Description
OP0501	WebsiteUser	Creates a new website user
OP0502	DeleteWebsiteUser	Deletes the website user

This class has the following relations:

Related with	Multiplicity	Description
InsuranceProposal	01	Has
Person	-	Inherits from

#### System

This class represents the system which has common and high level operations.

The class operations are:

ID	Operation name	Description
OP0601	LoginWebsiteUser	Does login a website user
OP0602	LoginEmployee	Does login an employee
OP0603	SearchCaller	Searches the callers details if available

Related with	Multiplicity	Description
Person	*	Knows about

#### ARCHITECTURAL DESIGN DOCUMENThe TOTAL COVER Case Study

#### Timesheet

This class represents a time sheet that an employee filled in for a particular work day.

The class attributes are:

ID	Attribute name	Description
AT0701	timesheet_ID	Represents the unique timesheet number
AT0702	ts_date	Represents the date for which the timesheet is about
AT0703	hours_worked	Represents the number of hours the employee worked
		on that day
AT0704	hours_leave	Represents the number of hours the employee took
		leave that day

The class operations are:

ID	Operation name	Description
OP0701	Timesheet	Creates a new timesheet
OP0702	DeleteTimesheet	Deletes the timesheet

This class has the following relations:

Related with	Multiplicity	Description
Employee	1	Is of

#### Salary

This class represents a salary record of an employee.

The class attributes are:

ID	Attribute name	Description
AT0801	salary_ID	Represents the unique salary record number
AT0802	tax_percentage	Represents the tax percentage calculated over the
		salary
AT0803	salary_amount	Represents the salary amount of the salary record
AT0804	salary_date	Represents the payment date of the salary

The class operations are:

ID	Operation name	Description
OP0801	Salary	Creates a new salary record
OP0802	DeleteSalary	Deletes the salary record

Related with	Multiplicity	Description
Employee	1	Is of

### CareerStep

This class represents a career step which an employee has taken.

The class attributes are:

ID	Attribute name	Description
AT0901	step_ID	Represents the unique career step number
AT0902	job_function	Represents the job function of the employee in the
		career step
AT0903	step_begin_date	Represents the begin date of the career step
AT0904	step_end_date	Represents the end date of the career step
AT0905	step_info	Represents additional info about the career step

The class operations are:

ID	Operation name	Description
OP0901	CareerStep	Creates a new career step
OP0902	DeleteCareerStep	Deletes the career step

This class has the following relations:

Related with	Multiplicity	Description
Employee	1	Is of

### ClientType

This class represents a type of the client.

The class attributes are:

ID	Attribute name	Description
AT1001	client_type_ID	Represents the unique client type number
AT1002	type_name	Represents the name of the client type
AT1003	type_info	Represents info about the client type

The class operations are:

ID	Operation name	Description
OP1001	ClientType	Creates a new client type
OP1002	DeleteClientType	Deletes the client type
OP1003	EditClientType	Edits a client type

Related with	Multiplicity	Description
Client	*	Describes type for
SingleInsurance	*	Describes type for

#### ARCHITECTURAL DESIGN DOCUMENThe TOTAL COVER Case Study

#### Insurance

This class represents the common operations and attributes of an insurance.

The class attributes are:

ID	Attribute name	Description
AT1101	insurance_ID	Represents the unique insurance number
AT1102	cross_sell_IDs	Represents the list of insurance IDs which are cross-
		sell opportunities for this insurance
AT1103	up_sell_IDs	Represents the list of insurance IDs which are up-sell
		opportunities for this insurance

The class operations are:

ID	Operation name	Description
OP1101	AddUpSell	Adds a up sell opportunities to the list
OP1102	AddCrossSell	Adds a cross sell opportunities to the
		list
OP1103	RemoveUpSell	Removes a up sell opportunities to the
		list
OP1104	RemoveCrossSell	Removes a cross sell opportunities to
		the list
OP1105	CheckCrossSellOpportunities	Checks for proposals which apply to a
		new cross opportunities
OP1106	CheckUpSellOpportunities	Checks for proposals which apply to a
		new up sell opportunities

This class has the following relations:

Related with	Multiplicity	Description
SingleInsurance	-	Inherits from
InsurancePackage	-	Inherits from
InsuranceProposal	*	Used in

#### **SingleInsurance**

This class represents a single insurance which can be used in an insurance proposal.

The class attributes are:

ID	Attribute name	Description
AT1201	insurance_name	Represents the name of the single insurance
AT1202	insurance_info	Represents the info about the single insurance

The class operations are:

ID Operat	tion name	Description
-----------	-----------	-------------

OP1201	SingleInsurance	Creates a new single insurance
OP1202	DeleteSingleInsurance	Delete the single insurance
OP1203	EditSingleInsurance	Edit the single insurance

This class has the following relations:

Related with	Multiplicity	Description
SingleInsurance	*	Is up-sell for
SingleInsurance	*	Has up-sell
SingleInsurance	*	Is cross-sell for
SingleInsurance	*	Has cross-sell
InsurancePackage	*	Is in
ClientType	1	Is of type
Employee	1*	Managed by
Insurance	-	Inherits from

### InsurancePackage

This class represents an insurance package.

The class attributes are:

ID	Attribute name	Description
AT1301	package_name	Represents the name of the insurance package
AT1302	package_info	Represents the info about the insurance package
AT1303	insurance_IDs	Represents the list of insurances contained in the
		package

The class operations are:

ID	Operation name	Description
OP1301	InsurancePackage	Creates a new insurance package
OP1302	DeleteInsurancePackage	Deletes the insurance package
OP1303	EditInsurancePackage	Does edit the insurance package
OP1304	QueryInsurancePackage	Does query the insurance package
OP1305	AddInsurance	Adds an insurance to the list
OP1306	RemoveInsurance	Removes an insurance from the list

Related with	Multiplicity	Description
SingleInsurance	1*	Contains
Employee	*	Is managed by
Insurance	-	Inherits from

#### ARCHITECTURAL DESIGN DOCUMENThe TOTAL COVER Case Study

### In surance Proposal

This class represents an insurance proposal created for a client or website user.

The class attributes are:

ID	Attribute name	Description
AT1401	proposal_ID	Represents the unique insurance proposal number
AT1402	risks	Represents the list of risks which the insurance pro-
		posal insures
AT1403	premium_amount	Represents the premium amount for the insurance
		proposal

The class operations are:

ID	Operation name	Description
OP1401	InsuranceProposal	Creates a new insurance proposal
OP1402	DeleteInsuranceProposal	Deletes the insurance proposal
OP1403	QueryInsuranceProposal	Queries the insurance proposal
OP1404	CalculateInsuranceProposal	Calculates a premium amount
OP1405	ConvertToPolicy	Converts the proposal into a policy
OP1406	AddRisk	Adds a risk to the list
OP1407	RemoveRisk	Removes a risk from the list
OP1408	CheckForUpSell	Checks for up sell opportunities when pro-
		posal is created
OP1409	CheckForCrossSell	Checks for cross sell opportunities when
		proposal is created

This class has the following relations:

Related with	Multiplicity	Description
Employee	1	Responsible employee
WebsiteUser	1	Is proposed to
Client	1	Is proposed to
Risk	1*	Insures
Insurance	1	Is of type
InsurancePolicy	1	Is converted in

### InsurancePolicy

This class represents an insurance policy of a client.

The class attributes are:

ID	Attribute name	Description
AT1501	policy_ID	Represents the unique policy number
AT1502	issue_frequency	Represents the frequency with which the pol-
		icy is issued

AT1503	begin_date	Represents the begin date of the policy
AT1504	end_date	Represents the end date of the policy
AT1505	details_excess_payment	Represents the details of excess payment
AT1506	obligation_terms	Represents the obligation terms of the policy
AT1507	claim_IDs	Represents the list of claims of the policy

#### The class operations are:

ID	Operation name	Description
OP1501	InsurancePolicy	Creates a new insurance policy
OP1502	DeleteInsurancePolicy	Deletes the insurance policy
OP1503	QueryInsurancePolicy	Queries the insurance policy
OP1504	EditInsurancePolicy	Edits the insurance policy
OP1505	GenerateGovernmentReport	Generates a government report
OP1506	RemoveClaim	Removes a claim from the list
OP1507	AddClaim	Adds a claim to the list

This class has the following relations:

Related with	Multiplicity	Description
InsuranceProposal	1	Is converted from
PaymentInfo	1	Has
Claim	*	Has
Client	1	Is policy of
Payment	*	Has

#### Risk

This class represents a risk which is insured by a proposal.

The class attributes are:

ID	Attribute name	Description
AT1601	risk_ID	Represents the unique risk number
AT1602	risk_name	Represents the name of the risk
AT1603	risk_info	Represents a description of the risk

The class operations are:

ID	Operation name	Description
OP1601	Risk	Creates a new risk
OP1602	DeleteRisk	Deletes the risk
OP1603	EditRisk	Does edit the risk
OP1604	QueryRisk	Queries the risk

### ARCHITECTURAL DESIGN DOCUMENThe TOTAL COVER Case Study

This class has the following relations:

Related with	Multiplicity	Description
InsuranceProposal	1	Insured by

#### Claim

This class represents a claim for an insurance policy.

The class attributes are:

ID	Attribute name	Description
AT1701	claim_ID	Represents the unique claim number
AT1702	claim_date	Represents the date of the claim
AT1703	claim_info	Represents a description of the claim

The class operations are:

ID	Operation name	Description
OP1701	Claim	Creates a new claim
OP1702	DeleteClaim	Deletes the claim
OP1703	EditClaim	Does edit the claim

This class has the following relations:

Related with	Multiplicity	Description
InsurancePolicy	1	Issued for

### PaymentInfo

This class represent payment info for an insurance policy.

The class attributes are:

ID	Attribute name	Description
AT1801	payment_info_ID	Represents the unique payment info number
AT1802	payment_frequency	Represents the frequency with which payment is
		done
AT1803	payment_method	Represents the method of payment of the client for
		the policy
AT1804	payment_renewal	Represents the method of renewal which is automatic
		or manually

The class operations are:

ID	Operation name	Description
OP1801	PaymentInfo	Creates a new payment info

OP1802	DeletePaymentInfo	Deletes the payment info
--------	-------------------	--------------------------

This class has the following relations:

Related with	Multiplicity	Description
InsurancePolicy	1	Is about

#### **Payment**

This association class indicates a payment paid by a client for a particular insurance policy.

The class attributes are:

ID	Attribute name	Description
AT1901	payment_ID	Represents the unique payment number
AT1902	payment_date	Represents the date when the payment was made
AT1903	method	Represents the method of payment
AT1904	amount	Represents amount of the payment

The class operations are:

ID	Operation name	Description
OP1901	Payment	Creates a new payment
OP1902	DeletePayment	Deletes the payment
OP1903	QueryPayment	Queries the payment
OP1904	EditPayment	Does edit a payment

This class has the following relations:

Related with	Multiplicity	Description
Client	1	Fs from
InsurancePolicy	1	Is about

## 3.3 Context diagram

## 3.4 Variability guide

All of the operations are points of variability because none of the parameters are decided yet. This will be done in the "detailed design phase" of the project. The return type of most of the operations are also declared in this phase of the project.

The "Edit..." operations in a class are generalizations of all the "Set..." operations of attributes.

#### 3.5 Architectural background

#### 3.5.1 Rationale

All of the mayor entities in the requirements are modeled as a class, this is how the classes were generated.

Because of the 4 kinds of person types in the requirements (*employee*, *client*, *website user* and *representative*), we decided to make one *person* class with all general information. Via generalization we attached the 4 types to it.

Because of the 2 kinds of insurances in the requirements (*single insurances* and *insurance packages*), we decided to make one *insurance* class with all general information. Via generalization we attached both types to it.

An *employee* has time sheets, salaries and career steps attached to him, because of administration and career tracking purposes.

A *client* is attached to his insurance policies and proposals. If the client has any representatives, they will be denoted as a *representative*. A person can both be in the system as a representative and as a client. The information will not be shared.

An insurance proposal insures one or more risks, but is only of one type of insurance (either a single insurance or an insurance package). Once a proposal is converted to a policy, the proposal will still be used to describe the type of insurance and the insured risks.

An insurance proposal created via the website can't be converted to policy. The policy can only be attached to a client.

Because a payment is concerned with a client-policy pair, it has been modeled as a association class.

Client type indicates if a client is an organization or not and indicates for what type of client an insurance is meant for.

The higher level person operations are in the *system* class.

#### 3.5.2 Assumptions


- Every Insurance policy is converted from an Insurance proposal.
- Every Insurance proposal remains stored after conversion, because it contains the details about risks, premiumInfo and type of insurance.
- Premium amount is stored as /month.
- An insurance policy and insurance proposal is for one single insurance or for one insurance package.
- Website users must log-in (and register) before they can make insurance proposals.
- An insurance proposal remains stored in the system if the attached policy is deleted, because of reuse
- Insurance proposals made for a website user can't be converted to a policy.

## 3.6 Other information

## Process view

UML Activity or state diagram

- 4.1 Primary presentation
- 4.2 Element catalog
- 4.3 Context diagram
- 4.4 Variability guide
- 4.5 Architectural background
- 4.5.1 Rationale
- 4.5.2 Assumptions
- 4.6 Other information



# Development view

- 5.1 Primary presentation
- 5.2 Element catalog
- 5.3 Context diagram
- 5.4 Variability guide
- 5.5 Architectural background
- 5.5.1 Rationale
- 5.5.2 Assumptions
- 5.6 Other information



# Deployment view

textitUML deployment diagram

- 6.1 Primary presentation
- 6.2 Element catalog
- 6.3 Context diagram
- 6.4 Variability guide
- 6.5 Architectural background
- 6.5.1 Rationale
- 6.5.2 Assumptions
- 6.6 Other information



# Interfaces

7.1 bla, bla bla



# **User Scenarios**

 $Sequence\ diagrams$ 



Traceability matrix

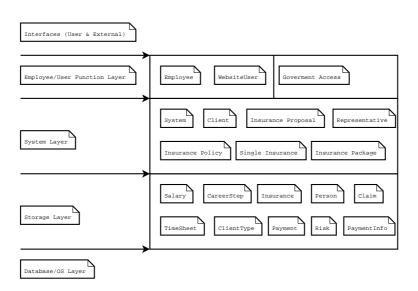


Figure 9.1: Wat een mooi plaatje...